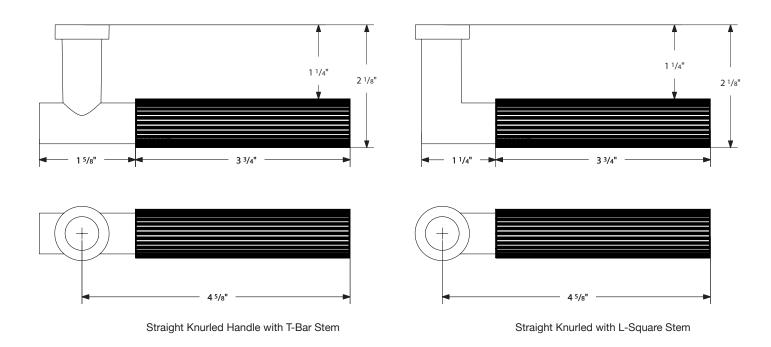
EMTEKSELECT LEVERS - STRAIGHT KNURLED

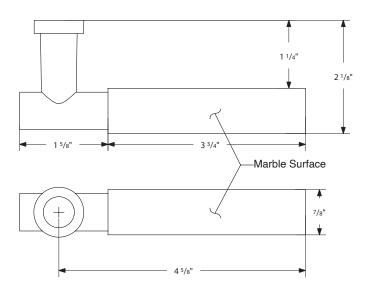


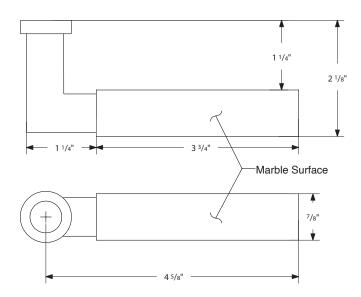


- Standard Door Thickness: 11/4" 2" **Standard Components:**
- Privacy Pin (for privacy sets)
- Inside Passage Half Spindle
- 1½" Rosette Screws
- Full-Lip Strike Plate

- Extended Door Thickness: 2"- 21/2" **Extended Components:**
- Long Inside Passage Half Spindle
- 2" Rosette Screws
- Extended Full-Lip Strike Plate
- Extended Door Thickness: 21/2" 3" **Extended Components:**
- Privacy Pin w/ Extension (for privacy sets) Privacy Pin w/ Extension (for privacy sets)
 - Extra Long Inside Passage Half Spindle
 - 21/2" Rosette Screws
 - Extended Full-Lip Strike Plate







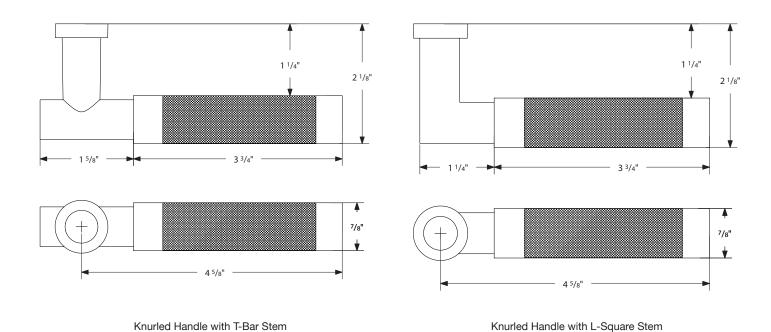
White Marble Handle with T-Bar Stem

White Marble Handle with L-Square Stem

- Standard Door Thickness: 11/4" 2" **Standard Components:**
- Privacy Pin (for privacy sets)
- Inside Passage Half Spindle
- 1½" Rosette Screws
- Full-Lip Strike Plate

- Extended Door Thickness: 2"- 21/2" **Extended Components:**
- Long Inside Passage Half Spindle
- 2" Rosette Screws
- Extended Full-Lip Strike Plate
- Extended Door Thickness: 21/2" 3" **Extended Components:**
- Privacy Pin w/ Extension (for privacy sets) Privacy Pin w/ Extension (for privacy sets)
 - Extra Long Inside Passage Half Spindle
 - 21/2" Rosette Screws
 - Extended Full-Lip Strike Plate

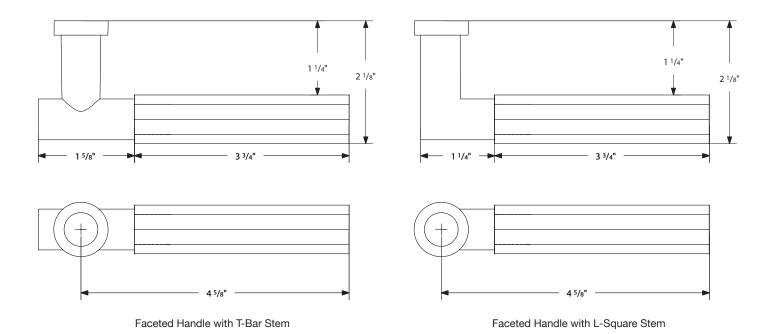




- Standard Door Thickness: 11/4" 2" **Standard Components:**
- Privacy Pin (for privacy sets)
- Inside Passage Half Spindle
- 1½" Rosette Screws
- Full-Lip Strike Plate

- Extended Door Thickness: 2"- 21/2" **Extended Components:**
- Long Inside Passage Half Spindle
- 2" Rosette Screws
- Extended Full-Lip Strike Plate
- Extended Door Thickness: 21/2" 3" **Extended Components:**
- Privacy Pin w/ Extension (for privacy sets) Privacy Pin w/ Extension (for privacy sets)
 - Extra Long Inside Passage Half Spindle
 - 21/2" Rosette Screws
 - Extended Full-Lip Strike Plate

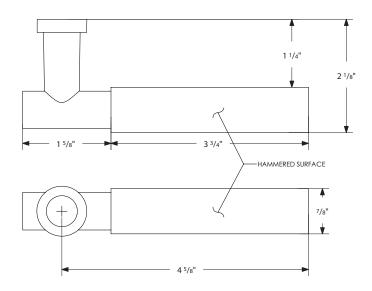


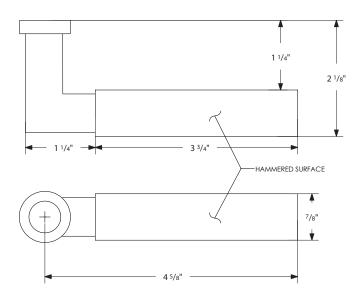


- Standard Door Thickness: 11/4" 2" **Standard Components:**
- Privacy Pin (for privacy sets)
- Inside Passage Half Spindle
- 1½" Rosette Screws
- Full-Lip Strike Plate

- Extended Door Thickness: 2"- 21/2" **Extended Components:**
- Long Inside Passage Half Spindle
- 2" Rosette Screws
- Extended Full-Lip Strike Plate
- Extended Door Thickness: 21/2" 3" **Extended Components:**
- Privacy Pin w/ Extension (for privacy sets) Privacy Pin w/ Extension (for privacy sets)
 - Extra Long Inside Passage Half Spindle
 - 21/2" Rosette Screws
 - Extended Full-Lip Strike Plate







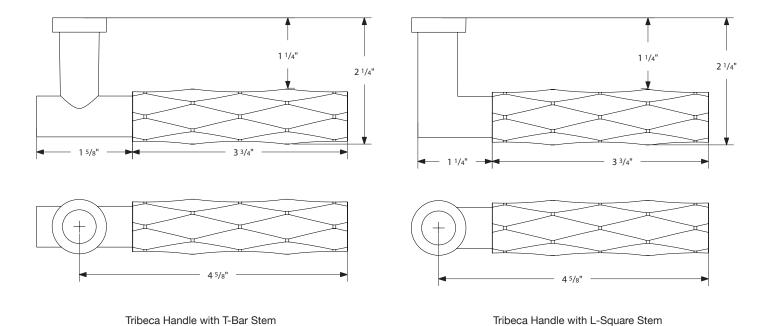
Hammered Handle with T-Bar Stem

Hammered Handle with L-Square Stem

- Standard Door Thickness: 11/4" 2" **Standard Components:**
- Privacy Pin (for privacy sets)
- Inside Passage Half Spindle
- 1½" Rosette Screws
- Full-Lip Strike Plate

- Extended Door Thickness: 2"- 21/2" **Extended Components:**
- Long Inside Passage Half Spindle
- 2" Rosette Screws
- Extended Full-Lip Strike Plate
- Extended Door Thickness: 21/2" 3" **Extended Components:**
- Privacy Pin w/ Extension (for privacy sets) Privacy Pin w/ Extension (for privacy sets)
 - Extra Long Inside Passage Half Spindle
 - 21/2" Rosette Screws
 - Extended Full-Lip Strike Plate





- Standard Door Thickness: 11/4" 2" **Standard Components:**
- Privacy Pin (for privacy sets)
- Inside Passage Half Spindle
- 1½" Rosette Screws
- Full-Lip Strike Plate

- Extended Door Thickness: 2"- 21/2" **Extended Components:**
- Long Inside Passage Half Spindle
- 2" Rosette Screws
- Extended Full-Lip Strike Plate
- Extended Door Thickness: 21/2" 3" **Extended Components:**
- Privacy Pin w/ Extension (for privacy sets) Privacy Pin w/ Extension (for privacy sets)
 - Extra Long Inside Passage Half Spindle
 - 21/2" Rosette Screws
 - Extended Full-Lip Strike Plate